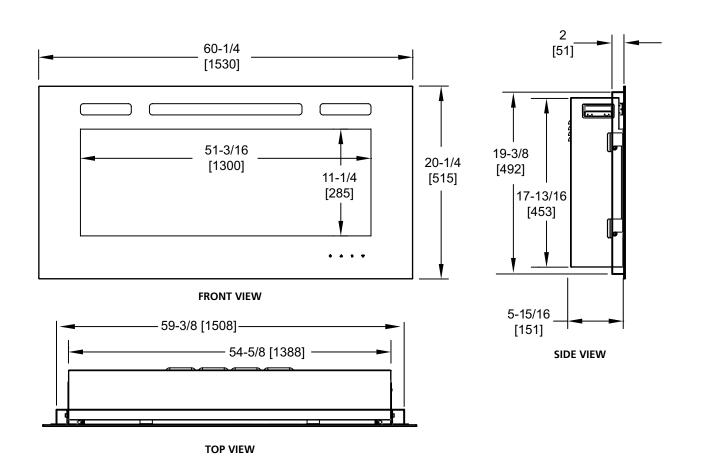
Specifications SF-ALL60-BK



Please consult the manufacturer's installation manual for all details and requirements before making a final design layout decision.

Allusion 60" Recessed Linear

MODEL	WIDTH			HEIGHT			DEDTIL	VIEWING AREA
	GLASS	UNIT	BACK	GLASS	UNIT	BACK	DEPTH	VIEWING AREA
SF-ALL60-BK	60-1/4" [1530]	59-3/8 [1508]	54-5/8" [1388]	20-1/4" [515]	19-3/8" [492]	17-13/16" [453]	5-15/16" [151]	51-3/8" x 11-1/4" [1300 x 285]

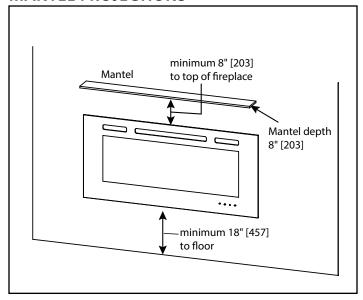


Specifications SF-ALL60-BK

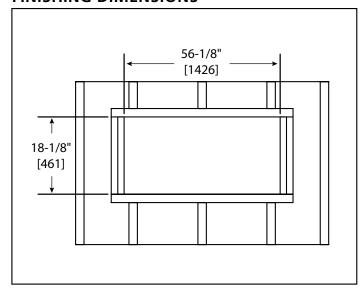
MINIMUM CLEARANCES TO COMBUSTIBLES

AREA	CLEARANCE		
SIDES	О"		
FLOOR	18"		
TOP	0 "		
ВАСК	0 "		
FRONT	36" [914]		

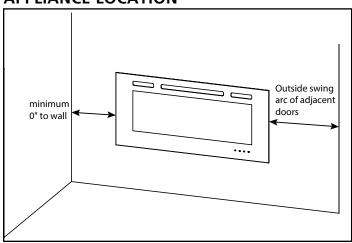
MANTEL PROJECTIONS



FINISHING DIMENSIONS



APPLIANCE LOCATION



PRODUCT LISTING CODES				
us	CSA 22.2 No 46-M1988			
INTERNATIONAL	CSA 22.2 No 46-M1988			

Product information provided is not complete and is subject to change without notice. Product installation must adhere strictly to instructions accompanying product to avoid risk of fire and potential injury.

Additional information can be found online at www.fireplaces.com



